

Regutec



Return Lockshield

Radiator lockshield



Regutec

The Regutec lockshield is used in pumped warm water heating and air conditioning systems.

Key features

- Easy to operate with an allen key size 5 AF
- Presettable by means of shut-off and regulation cone
- > Body made of corrosionresistant gunmetal



Technical description

Applications:

Heating and cooling systems.

Function:

Presetting Shut-off

Dimensions:

DN 10-20

Pressure class:

PN 10

Temperature:

Max. working temperature: 120°C, with

press connection 110°C.

Min. working temperature: -10°C.

Materials:

Valve body: Corrosion-resistant gunmetal

Valve insert: Brass Spindle: Brass O-rings: EPDM

Surface treatment:

Valve body and fittings are nickel-plated.

Marking:

THE, DN

Standards:


Length according to DIN 3842-1.

Pipe connection:

The female-threaded version is designed for connection to threaded pipe, or in conjunction with compression fittings, to copper precision steel or multi-layer pipe (only DN 15). The male-threaded version, in conjunction with the appropriate compression fittings, permits connection to plastic pipe.

Construction

Regutec



- 1. Closing cap
- 2. EPDM O-ring
- 3. Shut-off/regulation cone
- 4. Body made of corrosion resistant nickel plated gunmetal



Application

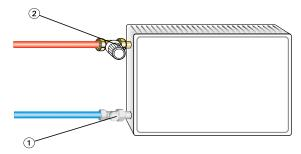
The Regutec lockshield is used in pumped warm water heating and air conditioning systems.

Versions with female thread from DN 10 to DN 20 and male thread G3/4 / DN 15 in angle and straight form make the threaded connection suitable for versatile and varied applications.

It enables individual shut-off, for example of radiators, so that decorating and service work can be carried out without interruption to the operation of other radiators.

A special combination of shut-off/regulation cone and valve seat enables it to be used as a shut-off fitting as well as for hydraulic balance. At the same time, the aim is met of supplying all heaters with hot water according to their requirement.

Sample application



- 1. Regutec
- 2. Thermostatic valve

Notes

To avoid damage and the formation of scale deposit in the hot-water heating system, the composition of the heat transfer medium should be in accordance with the VDI guideline 2035. For industrial and long-distance energy systems, see the applicable codes VdTÜV and 1466/AGFW FW 510. A heat transfer medium containing mineral oils, or any type of lubricant containing mineral oil can have extremely negative effects and usually lead to the disintegration of EPDM seals. When using nitrite-free frost and corrosion resistance solutions with an ethylene glycol base, pay close attention to the details outlined in the manufacturers' documentation, particularly concerning concentration and specific additives.


Operation

Shut-off

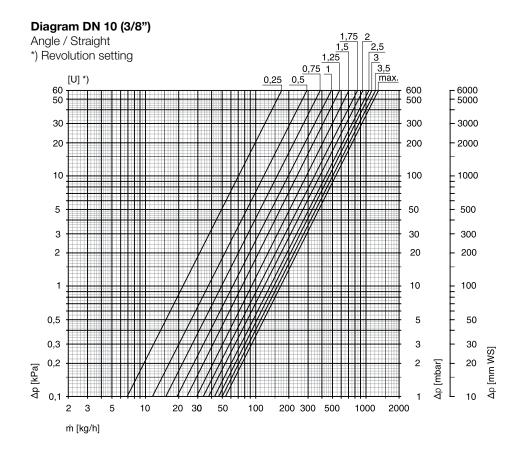
The Regutec lockshield is operated with an allan key size 5 AF. By turning clock-wise the lockshield is closed. If the lockshield has been set for hydraulic balancing, the appropriate number of revolutions during closing has to be determined. It can then be ensured that the initial setting can be set again.

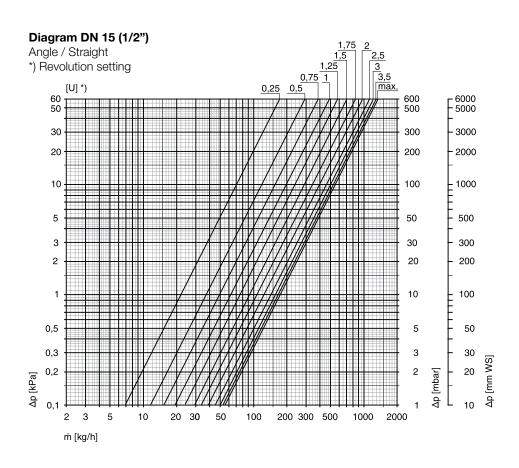
Regulation

For continuously variable regulation the lockshield is closed with the allan key size 5 AF and then opened by the required number of revolutions. The number of revolutions to set can be determined from the diagrams/technical data. The factory setting as delivered is fully open.



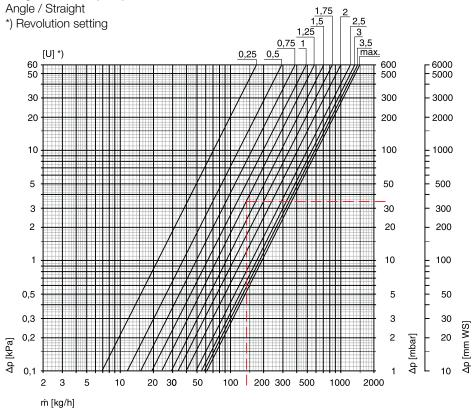
Technical data











DN		Kv-value Revolution setting [U]				Kvs	ζ-value (open)	Permitted operating temperature TB [°C]	Permitted operating pressure PB [bar]				
		0,25	0,5	1	1,5	2	2,5	3	3,5				
10	(3/8")	0,22	0,37	0,62	0,92	1,19	1,36	1,47	1,58	1,68	13,8		
15	(1/2")	0,22	0,37	0,62	0,92	1,22	1,43	1,57	1,68	1,74	34,6	120	10
20	(3/4")	0,22	0,37	0,62	0,92	1,27	1,55	1,72	1,85	1,93	93,2		

^{*)} referred to threaded pipe according to DIN 2440.

Calculation example

Required:

revolution setting DN 20

Given:

differential pressure to choke off $\Delta p = 34$ mbar heat flow Q = 2440 W temperature spread $\Delta t = 15$ K (70/55°C)

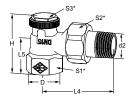
Solution:

mass flow m = Q / (c \cdot Δt) = 2440 / (1,163 \cdot 15) = 140 kg/h revolution setting = 1,25 (from diagram)

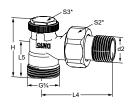
$$Cv = \frac{Kv}{0.86}$$

 $Kv = Cv \cdot 0.86$

Articles



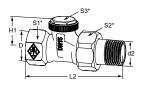
Angle								
DN	D	d2	14	15	н	Kvs	EAN	Article No
10	Rp3/8	R3/8	52	22	43	1,68	4024052416028	0355-01.000
15	Rp1/2	R1/2	58	26	47	1,74	4024052416127	0355-02.000
20	Rp3/4	R3/4	65,5	28,5	49,5	1,93	4024052416226	0355-03.000



Angle

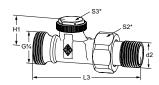
with male thread G 3/4

DN	d2	14	15	Н	Kvs	EAN	Article No	
15	R1/2	58	26	47	1,74	4024052499526	0365-02.000	



Straight

DN	D	d2	12	H1	Kvs	EAN	Article No
10	Rp3/8	R3/8	75	26	1,68	4024052416325	0356-01.000
15	Rp1/2	R1/2	80	26	1,74	4024052416424	0356-02.000
20	Rp3/4	R3/4	90,5	26	1,93	4024052416523	0356-03.000



Straight

with male thread G 3/4

DN	d2	13	H1	Kvs	EAN	Article No
15	R1/2	88	26	1,74	4024052499625	0366-02.000

*) S1: DN10=22mm, DN15=27mm, DN20=32mm S2: DN10=27mm, DN15=30mm, DN20=37mm

S3: DN10-20=19mm

 $Kvs = m^3/h$ at a pressure drop of 1 bar and fully open valve.



Accessories





Compression fitting

for copper or precision steel pipe according to DIN EN 1057/10305-1/2. Female thread connection Rp3/8 - Rp3/4. Metal-to-metal joint.

Brass nickel-plated.

Support sleeves should be used for a pipe wall thickness of 0.8 - 1 mm. Follow the specifications of the pipe manufacturer.

Ø Pipe	DN	EAN	Article No
12	10 (3/8")	4024052174614	2201-12.351
15	15 (1/2")	4024052175017	2201-15.351
16	15 (1/2")	4024052175116	2201-16.351
18	20 (3/4")	4024052175215	2201-18.351





Compression fitting

for copper or precision steel pipe according to DIN EN 1057/10305-1/2. Connection male thread G3/4 according to DIN EN 16313 (Eurocone).

Metal-to-metal joint.

Brass nickel-plated.

With a pipe wall thickness of 0.8-1 mm insert supporting sleeves. Heed pipe manufacturer's technical advice.

Ø Pipe	EAN	Article No
12	4024052214211	3831-12.351
15	4024052214617	3831-15.351
16	4024052214914	3831-16.351
18	4024052215218	3831-18.351



Support sleeve

for copper or precision steel pipe with a 1 mm wall thickness. Brass.

L	Ø	EAN	Article No
25,0	12	4024052127016	1300-12.170
26,0	15	4024052127917	1300-15.170
26,3	16	4024052128419	1300-16.170
26,8	18	4024052128815	1300-18.170





for copper or precision steel pipe according to DIN EN 1057/10305-1/2 and stainless steel pipe.

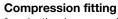
Connection male thread G3/4 according to DIN EN 16313 (Eurocone). Soft sealed, max. 95°C.

Nickel-plated brass.

Ø Pipe	EAN	Article No
15	4024052515851	1313-15.351
18	4024052516056	1313-18.351







for plastic pipe according to DIN 4726, ISO 10508.

PE-X: DIN 16892/16893, EN ISO 15875; PB: DIN 16968/16969.

Connection male thread G 3/4 according

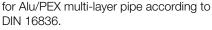
Commodati maio ambad di ci i accom
to DIN EN 16313 (Eurocone).
Nickel plated brass.

Ø Pipe	EAN	Article No
14x2	4024052134618	1311-14.351
16x2	4024052134816	1311-16.351
17x2	4024052134915	1311-17.351
18x2	4024052135110	1311-18.351
20x2	4024052135318	1311-20.351









Nickel-plated brass.

Compression fitting





Ø Pipe	EAN	Article No					
Male thread connection G3/4 according to DIN EN 16313							
(Eurocone)							
16x2	4024052137312	1331-16.351					
Female thread connection Rp1/2							
16x2 *)	4024052138616	1335-16.351					

^{*)} can be used for valve from 04.1995

